

0	0
2	2
3	3
4	4
5	5
6	6
7	7
8	8
9	9
10	10

Reading Strategies

Get your mouth ready. Say the first sound.



Look across the whole word.



Look at the pictures.



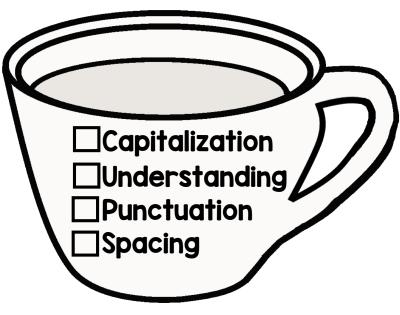
Think about what makes sense.






"CUPS" rubric:

Your child should use this when checking to make sure that a sentence is complete.

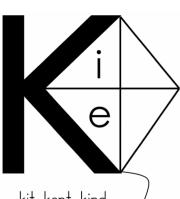


C/K:

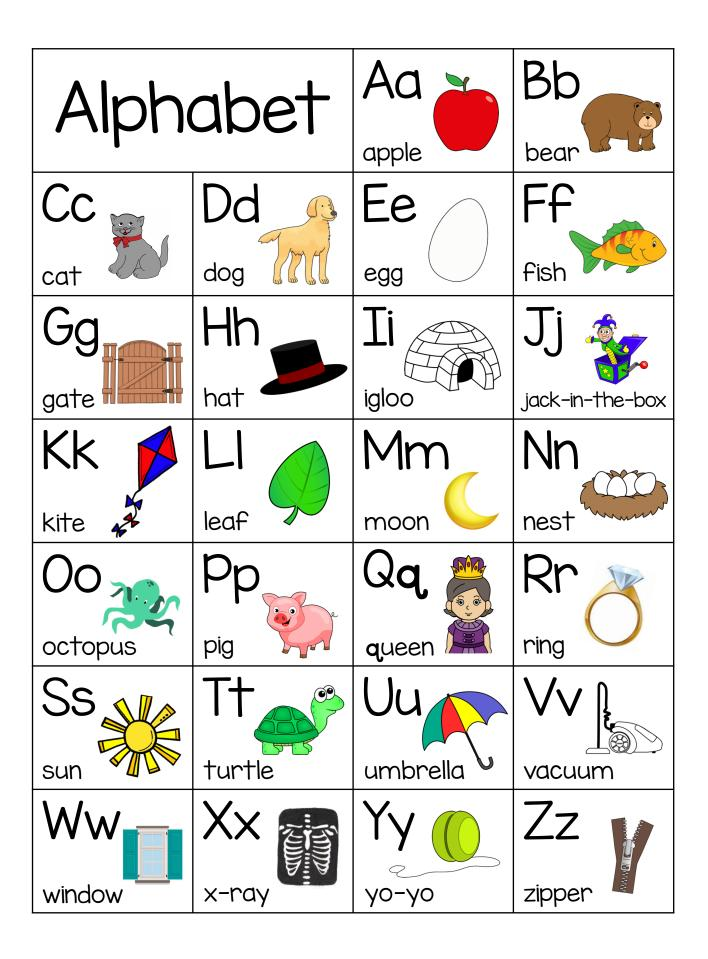
This will help your child decide if it should be a "c" or a "k" when writing a word with the c/k sound.




cat, cot, cut, cape



kit, kept, kind



Blends and Digraphs









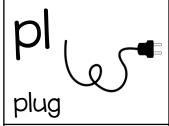











































Number Chart I-100

I	2	3	T	5	6	7	8	q	Ю
II	12	3	工	15	16	17	8	19	20
21	22	23	24	25	26	27	28	29	30
31	32	33	34	35	36	37	38	39	ОР
41	42	43	-	45	46	47	48	49	50
51	52	53	54	55	56	57	58	59	60
61	62	63	6	65	66	67	68	69	70
71	72	73	74	75	76	77	78	79	80
81	82	83	84	85	86	87	88	89	90
qı	92	93	94	95	96	97	98	99	100

Color Words

Number Words







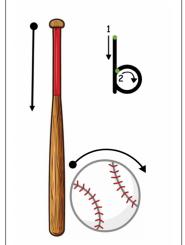
Think about what makes sense.

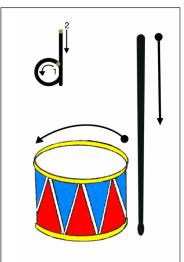
Reread

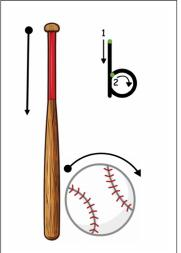












Sight '	Words	Aa a are am at and	Bb be because	
Cc can come	<u>Dd</u> do down	<u>Ee</u>	Ff for	
Gg get got go	Hh have here he his her	<u>Ii</u> I is in i†	Jj jump	
<u>Kk</u>	LI like look	Mm me my	<u>Nn</u>	
Oo of on	Pp play put	<u>Q</u> a	<u>Rr</u>	
Ss said she saw so see	Tt that this the to they	<u>Uu</u> чр	<u>Vv</u>	
Wwwwas where we will went with	Xx	Yy you your	<u>Zz</u>	